
NOUNS

A **noun** is a word that names a person, place, thing, or idea. For example, the words *car*, *team*, and *John* are all nouns. There are a few different types of nouns that can be used:

COMMON NOUNS

A common noun is a word that refers to general people, places, things, or ideas. For example, the words *girl*, *bike*, *house*, and *school* are all common nouns.

The <u>girl</u> rode her <u>bike</u> from her <u>house</u> to the <u>school</u>.



PROPER NOUNS





A proper noun is a word that refers to specific people, places, or things. For example, the words *Thomas, Tennessee, Lindale High School*, and *Friday* are all proper nouns. Proper nouns are always capitalized.

<u>Thomas</u> will drive to <u>Tennessee</u> on <u>Friday</u> in his <u>Chevy</u>.

COLLECTIVE NOUNS

A collective noun refers to a collective group of people or things that can act as a unit. For example, to refer to a group of multiple people playing a sport, we use the collective noun *team*.

The <u>flock</u> of birds soared through the morning sky.

There are eight people on that soccer team.









flock

PLURAL NOUNS

Nouns that refer to more than one person, place, or thing are plural nouns, while nouns that refer to just one person, place, or thing are singular nouns. There are a few different rules to remember when writing regular plural nouns (and there are usually some exceptions):

GENERAL RULE

Add -s to the end of the singular form.

- bat → bats
- car → cars
- table → tables
- doll → dolls

NOUNS ENDING IN S, X, Z, CH, SH, OR SS

Add -es to the end of the singular form.

- box → boxes
- bench → benches
- bus → buses
- glass → glasses

NOUNS ENDING IN A CONSONANT + 0

Add -es to the end of the singular form.

- hero → heroes
- volcano → volcanoes
- tomato → tomatoes
- potato → potatoes

NOUNS ENDING IN A VOWEL + 0

Add -s to the end of the singular form.

- radio → radios
- stereo → stereos
- video → videos
- audio → audios

NOUNS ENDING IN A CONSONANT + Y

Remove the y and add -ies to the end.

- city → cities
- lady → ladies
- enemy → enemies
- fly → flies

NOUNS ENDING IN A VOWEL + Y

Add -s to the end of the singular form.

- day → days
- toy → toys
- alley → alleys
- donkey → donkeys

NOUNS ENDING IN F OR FE

Change the ending to -ves.

- wolf → wolves
- knife → knives
- half → halves
- shelf → shelves

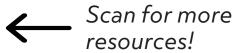
IRREGULAR PLURAL NOUNS

Some nouns have a special plural form.

- man → men
- woman → women
- child → children
- tooth → teeth
- sheep → sheep
- deer → deer
- fish \rightarrow fish
- moose → moose







POSSESSIVE NOUNS

Nouns that describe ownership of something are possessive nouns. Generally, singular nouns can be made possessive by adding an apostrophe and an s to the end of the noun. Plural nouns can usually be made possessive by adding only an apostrophe.

SINGULAR NOUNS

If a noun is singular, add an apostrophe and an s to the end to make the noun possessive:

- David's shoe
- the bird's wing
- a tree's branches
- a cliff's edge
- the box's size
- my friend's house
- James's bike
- a bass's stripes
- a church's steeple

PLURAL NOUNS THAT END IN S

If a noun is plural and ends in s, add an apostrophe after the s to make the noun possessive:

- the puppies' paws
- the babies' cries
- the planets' orbits
- the teachers' classrooms
- the shelves' strength
- my friends' laughter
- the tomatoes' color
- the boxes' contents
- the houses' doors

PLURAL NOUNS THAT DO NOT END IN S

If a noun is plural and does not end in s, add an apostrophe and an s to the end to make the noun possessive:

- the children's toys
- the sheep's bleating
- the geese's pond
- the mice's tails
- the oxen's strength
- the men's hats
- the people's choices
- the women's shoes
- the deer's antlers

JOINT POSSESSION vs. SEPARATE POSSESSION

If something is owned by two people, only the second person mentioned should be made possessive. If two things are owned by two people, both people mentioned should be made possessive:



my aunt and uncle's house

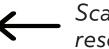




my aunt's and uncle's cars







Scan for more resources!